

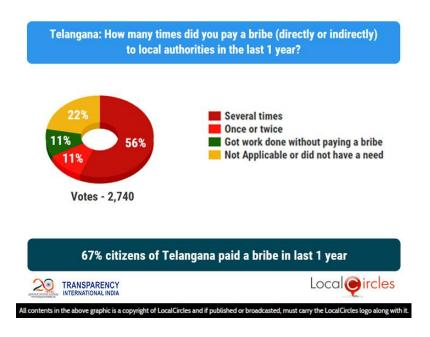
# 67% citizens of Telangana paid a bribe in the last 1 year

 Municipal Corporation and Property Registration continue to be the top area of corruption in Telangana

28<sup>th</sup> November 2019, New Delhi: LocalCircles in collaboration with Transparency International India has concluded India Corruption Survey 2019 to ascertain the level of domestic corruption in the country and gather citizen pulse on corruption. This survey is being conducted third year in a row and has been compiled in this comprehensive report called the 'India Corruption Survey 2019'. Over 190,000 responses were received from over 81,000 unique citizens.

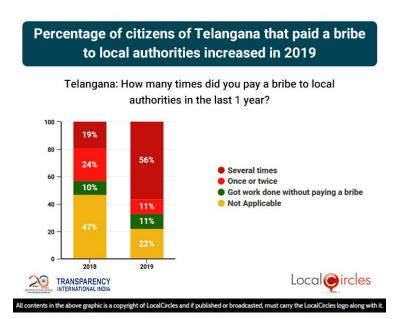
The Prevention of Corruption (Amendment) Act 2018 was hailed as a force that would deter the Government employees from indulging in bribery. Looks like it is starting to show some effects, as is evident from the numbers from this year's survey. India's ranking in the Corruption Perception Index 2018 released by Transparency International, has improved 3 places compared to last year and we now stand at 78th position out of 180 countries.

The survey was also conducted on a state level where around 5500 votes were received from Telangana. 67% citizens of Telangana who participated in the survey admitted to paying a bribe to get their work done, out of which 56% gave bribes several times (directly or indirectly) while 11% paid bribes once or twice (directly or indirectly). 11% said they got work done without paying a bribe.

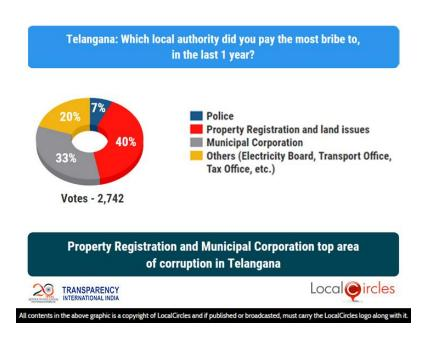


This number stood at 43% last year, showing a major rise in cases of corruption in the state in the last 12 months.





In terms of authority to which residents of Telangana gave bribes, 40% gave bribes to property registration and land issues while 33% paid off the Municipal Corporation. 7% paid a bribe to the police and 20% paid bribes to others (Electricity Board, Transport Office, Tax Office, etc.)



When compared with last year, the cases of corruption in Policing and Property Registration have reduced but Municipal corruption has doubled.



# Property Registration and land issues continue to be the top area for corruption in Telangana Telangana: Which local authority did you pay the most bribe to, in the last 1 year? 100 16% 7% 40% Police Property Registration and land issues Municipal Corporation Others

All contents in the above graphic is a copyright of LocalCircles and if published or broadcasted, must carry the LocalCircles logo along with it.

### **Government data on corruption cases**

2019

20

TRANSPARENCY INTERNATIONAL INDIA

The National Crime Records Bureau (NCRB) is a nodal governmental agency responsible for collecting and analysing crime since 1986. As per NCRB's "Crime in India 2017" report, number of corruption cases registered under Prevention of Corruption Act & related Sections of IPC in Telangana it was 2015-193, 2016-89 & 2017-55

Local ircles

### **Vigilance Wing of State Government**

The Vigilance Department is the arm of the government entrusted with the task of eradicating corruption and upholding the purity of administration. It is known as Telangana Vigilance Commission

### **Results of the National Survey**

According to the Prevention of Corruption Act 2018, giving a bribe is an offence with up to 7 years of imprisonment or fine or both. In the first question, 24% citizens admitted to giving bribes several times in the last 12 months and 27% admitted to paying bribes once or twice. 16% said they always managed to get work done without paying a bribe while 33% said they did not have a need

Cash is still the primary mode used to pay bribes with 35% saying they paid cash as bribes in the last 12 months to get their work done. 30% said they paid indirectly through an agent and 6% said they paid in form of gifts or other favors. 29% said they did not have a need to pay bribes.

When asked in Government offices where they paid a bribe in the last 12 months how was the working of that office, 16% said it was computerised and had functional CCTVs in place,



28% said it was computerised but had no/defunct CCTVs in place while 19% said it was an all paper office. 37% said they did not need to pay a bribe.

38% citizens said that they paid a bribe as it was the only way to get work done while 26% said it would have taken a long time and effort without a bribe. 37% said they did not have to pay a bribe.

6% in the following poll said that steps have been taken by their state Government or local administration to reduce corruption in the last 12 months and they have been effective while 34% said some steps have been taken but they have largely been ineffective. 48% said no steps have been taken at all.

Last year, the central Government identified some staff in the Finance Ministry who had corruption charges against them and relieved them of their duty. It did the same this year in CBIC and CBDT, hence setting a precedence that corruption in Government departments will not be tolerated. It is imperative that various state Governments follow suit and the coloured employees are separated from the chain. Property registration & land issues turned out to be the largest authority where citizens had to pay a bribe, with 26% citizens voting for it. 19% said police, 13% said municipal corporation, 3% said electricity board, 13% said transport office, 8% said tax department and 5% said water department. 13% said they paid a bribe to other authorities.

17% citizens believe bribery in tax-related matters has reduced in the last 12 months while 6% said it has increased. 38% said it is continuing like before and 33% said they did not have a need to pay a bribe.

Only 12% citizens believe bribery in property registration and land issues has reduced in the last 12 months. 49% said bribery is continuing like before and 8% said it has increased. 9% said they did not need to pay a bribe.

When it came to demanding of bribes for work related to the municipality or local bodies, 10% citizens said it has reduced while 44% said it is continuing like before. 13% said bribery has increased and another 13% said they did not need to pay a bribe in the last year.

19% citizens said they believe bribery in RTO related matters has reduced while 37% said it is the same as before. 9% said it has increased while 14% said they did not have a need to pay a bribe.

11% said bribery to police has reduced while 11% said it has increased. 42% said it is the same as before. 20% did not have a need to pay a bribe.

**Delhi, Haryana, Gujarat, West Bengal, Kerala, Goa and Odisha** turned out to be the states where citizens reported low instances of corruption, while **Rajasthan, Bihar, Uttar Pradesh, Telangana, Karnataka, Tamil Nadu, Jharkhand and Punjab** were the states where citizens reported higher instances of corruption

LocalCircles and Transparency International India together, host India's Online Anti-Corruption Community 'Together Against Corruption' which is the largest platform in the country to discuss any and every form of corruption that citizens of India come across. Anyone facing a



corruption issue or knowledgeable about how to handle corruption can access the community at <a href="http://bit.ly/fight-corruption-together">http://bit.ly/fight-corruption-together</a>.

### **About LocalCircles**

LocalCircles takes Social Media to the next level and makes it about Communities, Governance and Utility. It enables citizens to connect with communities for most aspects of urban daily life like Neighborhood, Constituency, City, Government, Causes, Interests and Needs, seek information/assistance when needed, come together for various initiatives and improve their urban daily life. LocalCircles is free for citizens and always will be!

Akshay Gupta- media@localcircles.com, +91-8585909866

## **About Transparency International India**

Transparency International India (TII) is a leading non-political, independent, non-governmental anti-corruption organisation of India. TII has extensive expertise and understanding of issues of corruption in India.